Synergy^{RF®} Bipolar Ablation System With Apollo^{RF®} Probes

Synergy^{RF} Console | AR-9800



- Integrates with the Synergy imaging system or operates as a stand-alone unit
- Probe recognition function identifies probe currently in use
- Metal proximity detection function suspends power when in close proximity to the scope or metal instruments
- User-friendly LCD touchscreen
- Ablation and coagulation settings are easy to adjust
- Uses controlled plasma-based bipolar RF technology with the Apollo probes

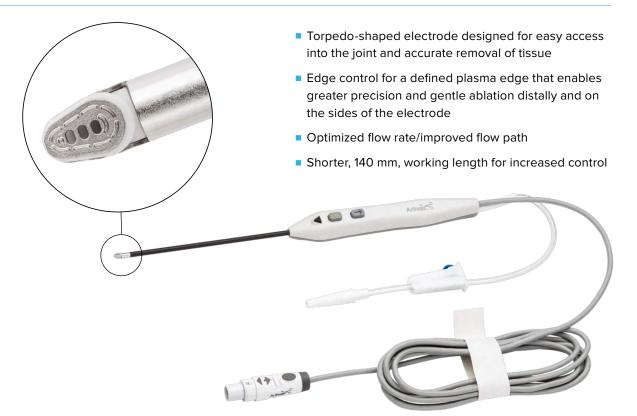
Synergy^{RF} Footswitch | AR-9800-F

- Separate ablation and coagulation pedals
- Central ablation level adjustment button
- Integrated carrying handle






Apollo^{RF®} i90 Probe | AR-9831



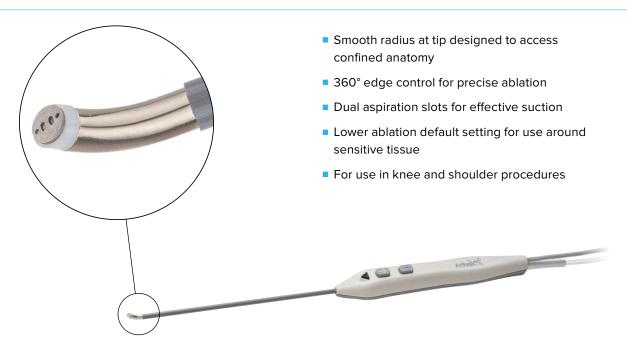
Apollo^{RF} MP90 Probe | AR-9811 and Apollo^{RF} XL90 Probe | AR-9821




Apollo^{RF®} Hook Probe | AR-9825



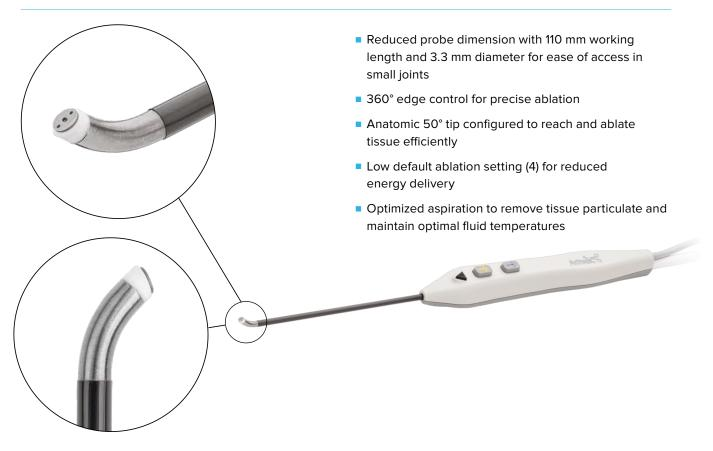
Apollo^{RF} MP50 Probe | AR-9815



Apollo^{RF®} H50 Probe | AR-9835



Apollo^{RF} SJ50 Probe | AR-9845



This description of technique is provided as an educational tool and clinical aid to assist properly licensed medical professionals in the usage of specific Arthrex products. As part of this professional usage, the medical professional must use their professional judgment in making any final determinations in product usage and technique. In doing so, the medical professional should rely on their own training and experience and should conduct a thorough review of pertinent medical literature and the product's directions for use. Postoperative management is patient-specific and dependent on the treating professional's assessment. Individual results will vary and not all patients will experience the same postoperative activity level or outcomes.



arthrex.com