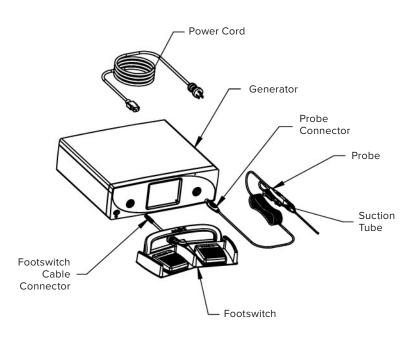




Unpacking

Carefully unpack and inspect all components for shipping damage. Save the packaging for later transport of the device. The footswitch is provided separately. The probe is provided separately and is in sterile packaging. Users must read the Synergy^{RF} User's Manual and Apollo^{RF®} Probe DFU prior to using these devices. The User Manual and DFU provide the indications and contraindications for use, warnings, symbol definitions, and the full list of product instructions. These documents can be found on Arthrex.com.





Setup



1

Place console on a flat, dry surface



Connect power cord to console



Connect power cord to outlet

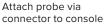


Power on console




Allow console to fully initialize







For suction probes, attach suction tube

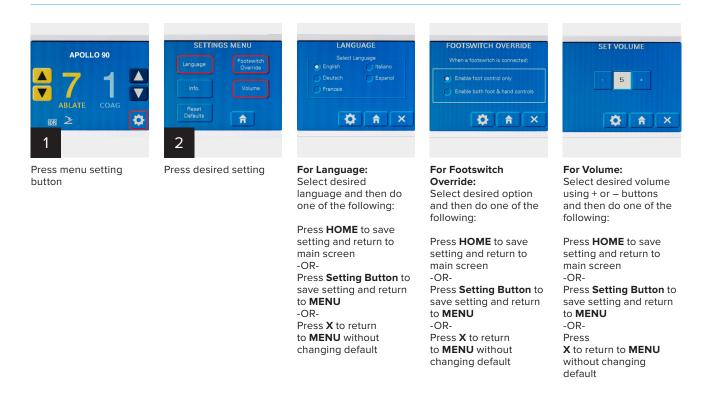


Attach footswitch if desired



Change settings using touch panel to set main screen display

To Adjust Settings



Button Activation

- 1. Ablation power setting
- 2. Ablate
- 3. Coag



Troubleshooting: Faults and Solutions

Fault	Solution
Unit does not power on	 Check the main power plug and wall receptacle. Check the main fuses per the User Guide instructions. Call Arthrex Tech Support at 1-888-420-9393.
Accessory Apollo ^{RF®} probe does not work	 Disconnect and reconnect probe. Turn off console, wait 30 seconds, repower console. If applicable, disconnect and reconnect footswitch, replace if footswitch not functioning. Open new Apollo^{RF} probe.
Yellow fault message	Refer to User Guide for proper disposition.
Red fault message (Critical Failure)	 Make note of message displayed. Call Arthrex Tech Support at 1-888-420-9393.

To return or repair device: Contact Arthrex Product Surveillance at 1-866-267-9138.

Arthrex, Inc.

1370 Creekside Blvd. Naples, FL 34108-1945 USA Toll Free: 1 (800) 934-4404 www.arthrex.com

Arthrex Tech Support: +1-888-420-9393

Arthrex GmbH

Erwin-Hielscher-Strasse 9 81249 München, Germany Tel: +49 89 909005-0 www.arthrex.de

+49 89 90 90 05 8800



arthrex.com